

# Spiny Dogfish 2021 & 2022 Fishing Years' ABCs

October 2020

### **Current Specs**

### Multi-Year Specs 2019, 2020, **2021**

# ABCs based on original risk policy, OFL CV of 100%; Stock size 67% of target in 2018...

Specifications							2021 (mt)
OFL (from SSC)	Projected Catch at Fmsy	47,507,413	2 <b>1</b> ,549	na	na	na	na
ABC (from SSC)	Council Risk Policy	28,470,497	12,914	31,142,499	14,126	35,368,761	16,043



### 2021-2022 Specs

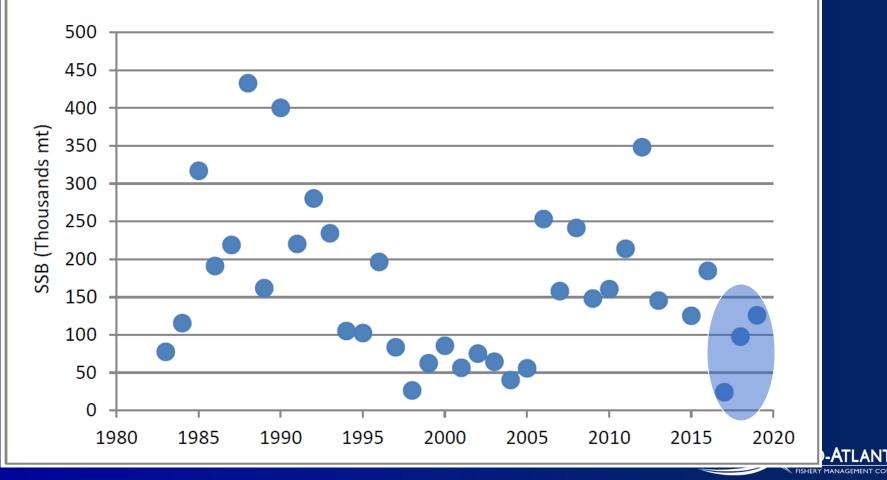
New Risk Policy **2021:** 17,498 MT 2022 – Benchmark, extend 2021

The original P\*s for 2019-2021 were 27-30% chances of overfishing
The revised P\* for 2021 would be 33% chance of overfishing.

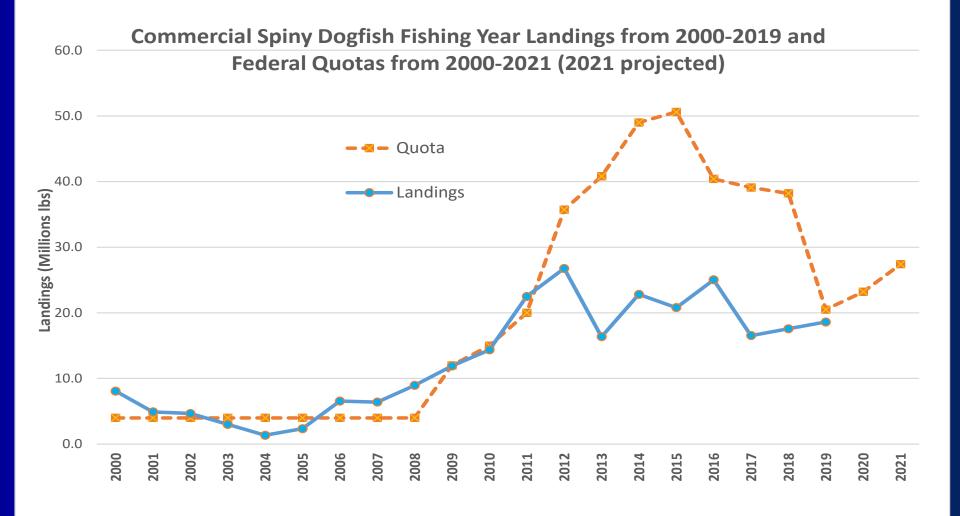


### Last Year's Update

#### Female spawning stock biomass Estimates 1982-2019

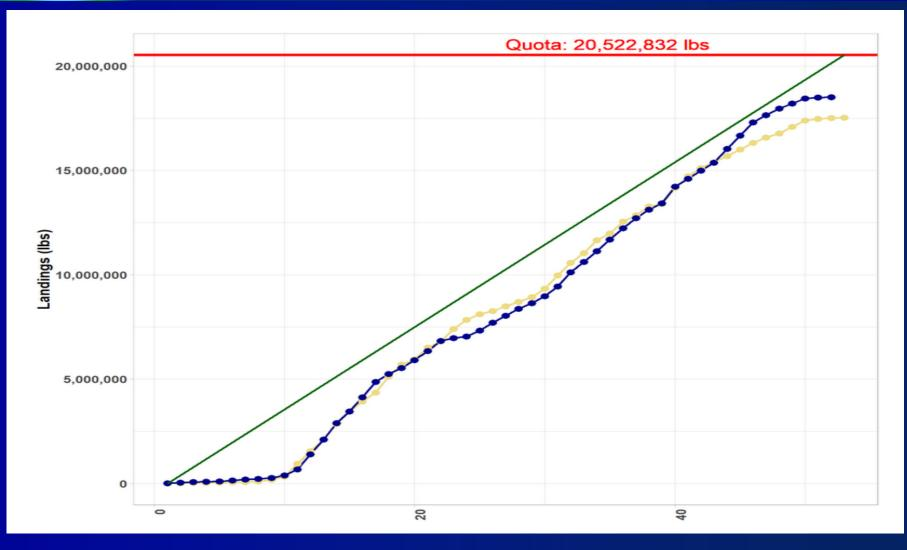


## **Landings Since Management**





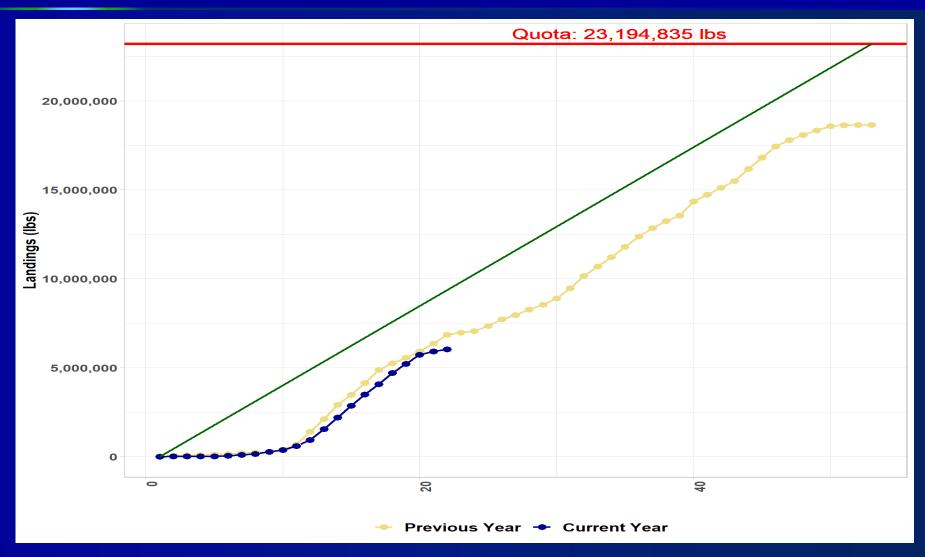
### **Dogfish Landings 2018 and 2019 FYs**



Yellow = 2018 Fishing Year, Blue = 2019



### **Dogfish Landings 2019 and 2020 FYs**

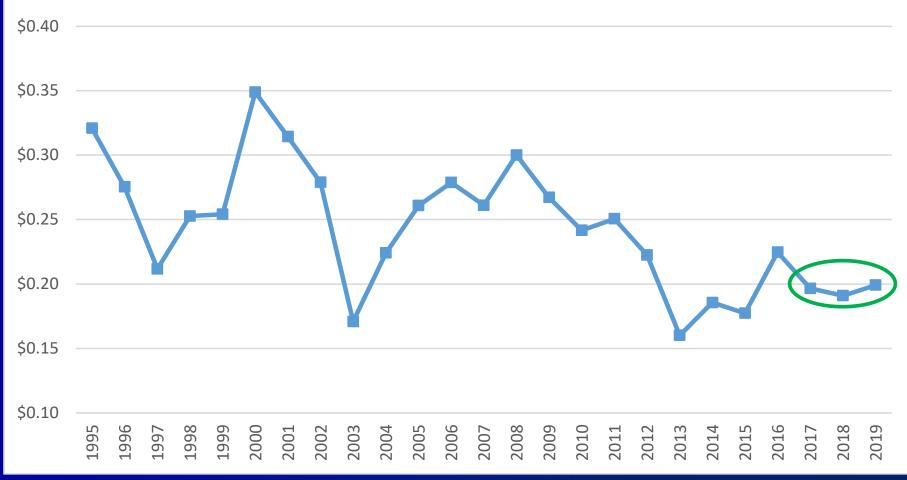


Yellow = 2019 Fishing Year, Blue = 2020



# Price thru 2019 Fishing Year

#### Dogfish Price, Inflation Adjusted (2019) \$/pound





## **Dogfish – Advisory Panel FPR**

- Weak demand (few processors) and trip limit restrain landings (6,000 lbs since 8/15/16)
- Local conditions affect local landings
- Concern about science underestimating population & productivity
  - No concerns about stock from AP
  - Executive order
- Early 2020 landings down some vs same time last year – fewer Northern participants and not landing full trip limits – fish are offshore ATTANTIC

### **Dogfish ABC Staff Recommendation**

Update 2021 ABC given new risk policy...
 17,498 MT

Also extend/set through 2022 given benchmark in 2022.



### **SSC Recommendation**

- Accepted staff recommendation
  - Consistent with Council risk policy
  - Concern about missed data survey dependent
  - Concern getting distant in time from projections
  - But original projections for 2022 even higher

# Highlighted/updated research recommendations.



## **Monitoring Committee**

	2021 Davias d/	2021 Reviewd (	
	2021 Revised/ 2022	Revised/ 2022	Basis for Revised 2021 (and 2022)
Specifications	(pounds)	(mt)	Specifications
OFL (from SSC)	na	na	na
ABC (from SSC)	38,576,487	17,498	SSC, Revised Council Risk Policy
Canadian Landings	99,208	45	= 2018 estimate
Domestic ABC	38,477,279	17,453	= ABC – Canadian Landings
ACL	38,477,279	17,453	= Domestic ABC
Mgmt Uncert Buffer	0	0	Ave pct overage since 2011
ACT	38,477,279	17,453	= ACL - mgmt uncert buffer
U.S. Discards	8,800,854	3,992	= 3 year average 2016-17-18
TAL	29,676,425	13,461	ACT – Discards
U.S. Rec Landings	116,845	53	= 2019 estimate
Comm Quota	29,559,580	13,408	TAL – Rec Landings

ENT COUNCIL

# **Monitoring Committee**

### Trip Limit

- changes to the current 6,000-pound trip limit do not appear necessary to adhere to specifications
- as long as states adhere to their quotas, different trip limits should not adversely affect stock
- Major changes should be a framework
   Greater analysis and public input



# **Trip Limit Follow-Up**

- A change to 7,000 or 8,000 pounds could be handled with minimal administrative costs (like quota)
- Bigger changes probably need an EA even within specifications
- Council staff recommends using a framework given participants may not be expecting trip limit changes at this time and socio-economic analysis would help inform changes (EO)



# **Trip Limit Follow-Up**

New England Council voiced concern/objection that New England preferences at the Committee level are masked by the Committee of the Whole approach.

 NE in-between staffers and Committee assignments...on 9/18 made "temporary" assignments for Spiny Dogfish Committee

