

# Spiny Dogfish 2021 & 2022 ABCs

September 2020

## **Current Specs**

#### Multi-Year Specs 2019, 2020, **2021**

ABCs based on original risk policy, OFL CV of 100%; Stock size 67% of target in 2018...

| Specifications |                         |            |        |            |        |            | 2021<br>(mt) |
|----------------|-------------------------|------------|--------|------------|--------|------------|--------------|
| OFL (from SSC) | Projected Catch at Fmsy | 47,507,413 | 21,549 | na         | na     | na         | na           |
| ABC (from SSC) | Council Risk Policy     | 28,470,497 | 12,914 | 31,142,499 | 14,126 | 35,368,761 | 16,043       |



## 2021-2022 Specs

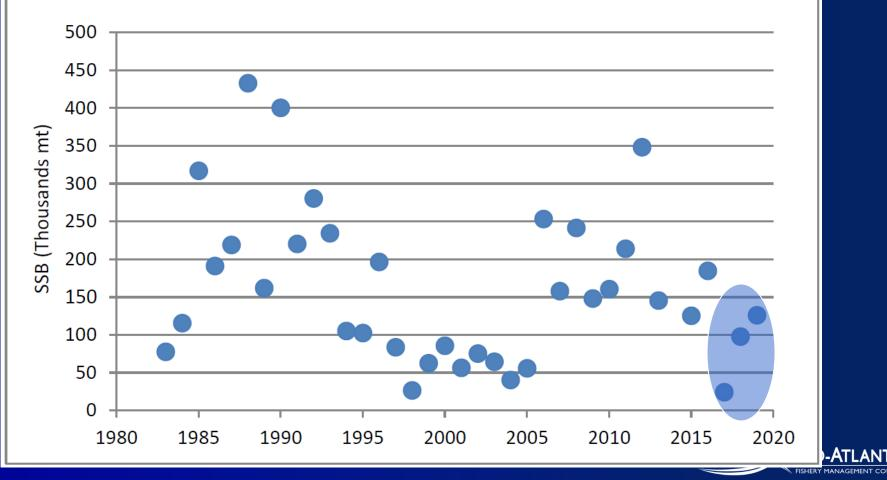
## New Risk Policy <u>2021:</u> 17,498 MT 2022 – Benchmark, extend 2021

-The original P\*s for 2019-2021 were 0.269, 0.274, and 0.296. The revised P\* for 2021 would be 0.333

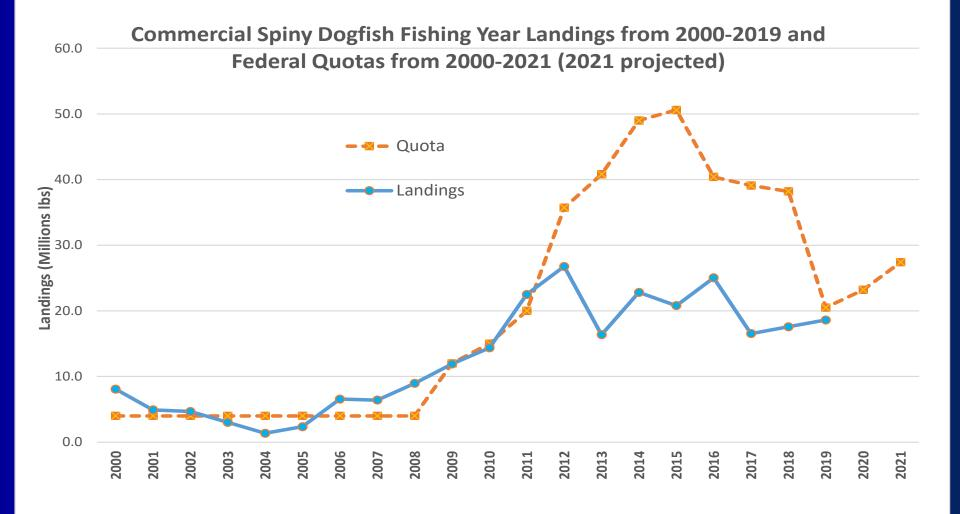


## Last Year's Update

#### Female spawning stock biomass Estimates 1982-2019

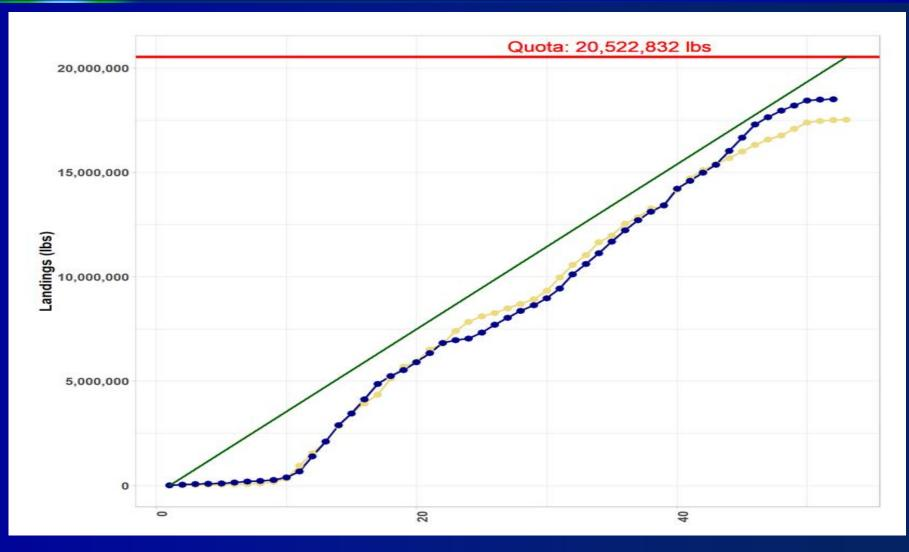


## Landings Since Management





### Dogfish Landings 2018 and 2019 FYs



Yellow = 2018 Fishing Year, Blue = 2019



## Dogfish Landings 2019 and 2020 FYs

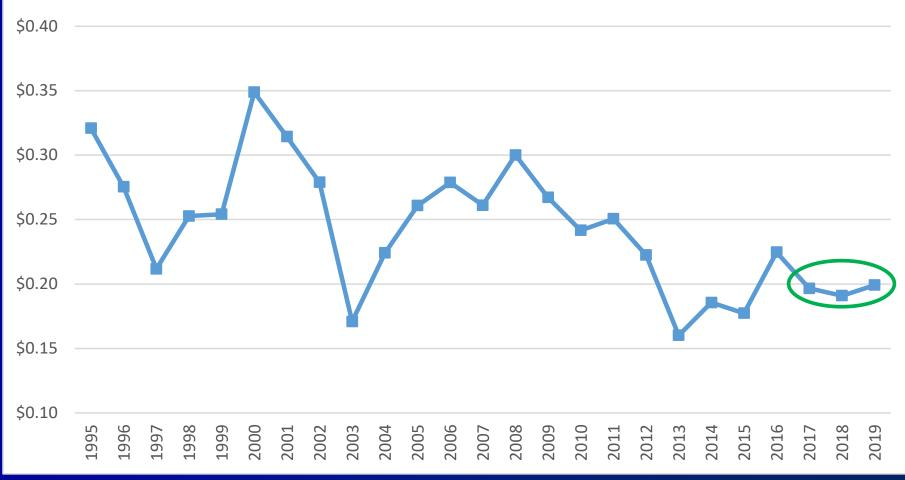


Yellow = 2019 Fishing Year, Blue = 2020



## Price thru 2019 Fishing Year

#### Dogfish Price, Inflation Adjusted (2019) \$/pound





## **Dogfish – Advisory Panel FPR**

- Weak demand (few processors) and trip limit restrain landings (6,000 lbs since 8/15/16)
- Local conditions affect local landings
- Concern about science underestimating population & productivity
  - No concerns about stock from AP
  - Executive order

2020 landings down some vs same time last year – fewer participants and not landing full trip limits – fish are offshore

## **Dogfish Staff Recommendation**

- Update 2021 ABC given new risk policy...
  17,498 MT
- Extend through 2022 given benchmark in 2022.

