

Science Center

2021 Atlantic mackerel MT assessment: Rebuilding projections

Kiersten Curti NEFSC, Stock assessment lead March 2022

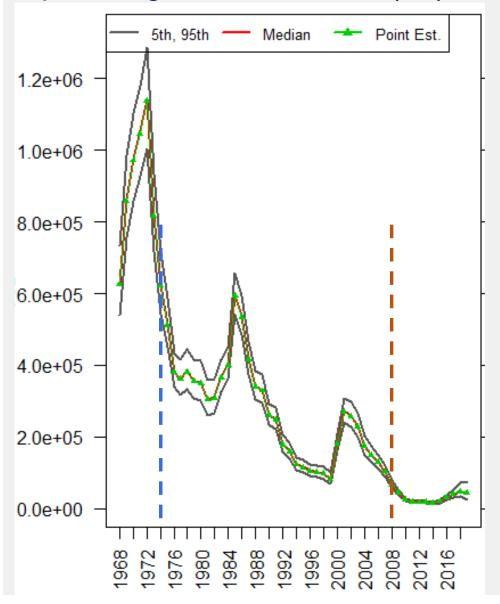


Key Assumptions

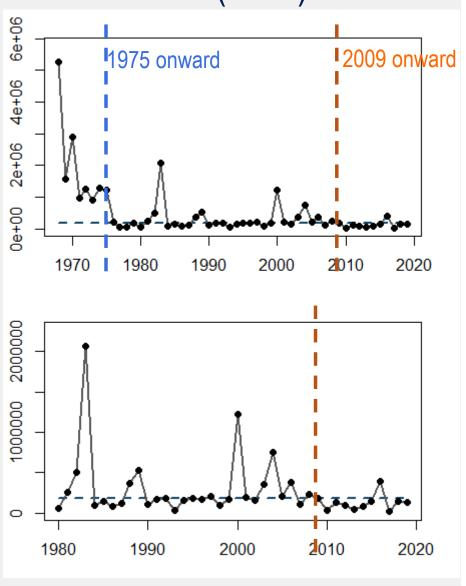
- Interim year(s) catches
 - 2020: 18,014 mt
 - 2021: 12,220 mt
 - 2022: 12,055 mt
- Recruitment Empirical CDFs derived based on recruitment estimates from:
 - 2009 onward (period of recent low recruitment)
 - Two stanza:
 - If SSB is less than ½ SSB MSY (90,545 mt): 2009 onward
 - Otherwise: 1975 onward
 - Odds Ratio (thanks to Paul Rago) = 9.167, X² prob = 0.998)
 - 2000 iterations were run for each projection scenario and the year the ½ SSB MSY threshold was reached varied among iterations

ASAP estimates:

Spawning stock biomass (mt)



Recruitment (000s)

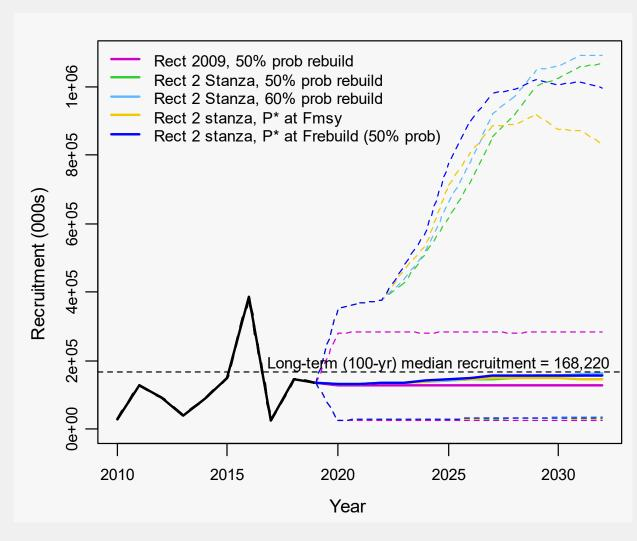


Rebuilding projections (Fmsy = 0.22, SSBmsy = 181,090)

- Recruitment: 2009 onward
 - 10-year rebuilding with 50% probability (Frebuild = 0.01)
- Recruitment: 2-stanza
 - 10-year rebuilding with 50% probability (Frebuild = 0.14)
 - 10-year rebuilding with 60% probability (Frebuild = 0.12)
 - P* at Fmsy = 0.22 with 150% CV
 - P* at Frebuild = 0.14 with 150% CV

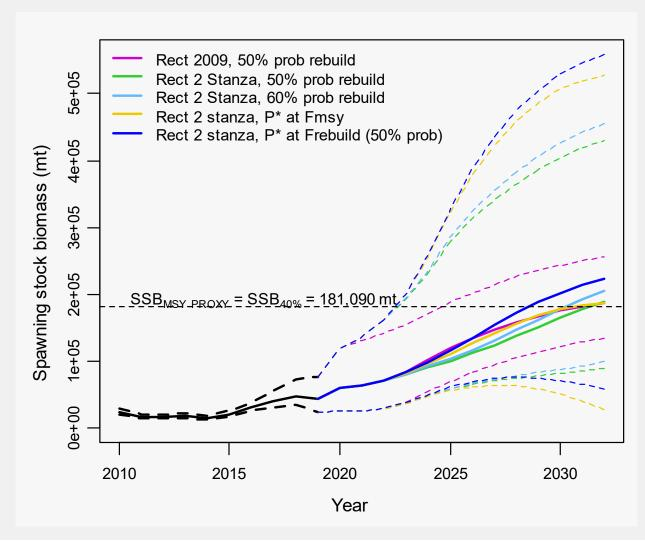
Projected Recruitment

	Median Recruitment in 2032
Rect 2009, 50% prob rebuild	128,775
Rect 2 Stanza, 50% prob rebui	ld 157,790
Rect 2 Stanza, 60% prob rebui	ld 162,097
Rect 2 stanza, P* at Fmsy	146,680
Rect 2 stanza, P* at Frebuild (50% prob) 155,298



Projected SSB

	SSB in 2032	Prob. Rebuilt
Rect 2009, 50% prob rebuild	187,093	0.566
Rect 2 Stanza, 50% prob rebuild	188,731	0.534
Rect 2 Stanza, 60% prob rebuild	204,796	0.605
Rect 2 stanza, P* at Fmsy	186,886	0.515
Rect 2 stanza, P* at Frebuild (50% prob)	222,817	0.623



Projected Catch

Median Catc	h in 2032
Rect 2009, 50% prob rebuild	1,692
Rect 2 Stanza, 50% prob rebuild	22,672
Rect 2 Stanza, 60% prob rebuild	21,215
Rect 2 stanza, P* at Fmsy	30,564
Rect 2 stanza, P* at Frebuild (50% prob)	24,459

