

Atlantic Surfclam and Ocean Quahog (SCOQ)

SSC Meeting

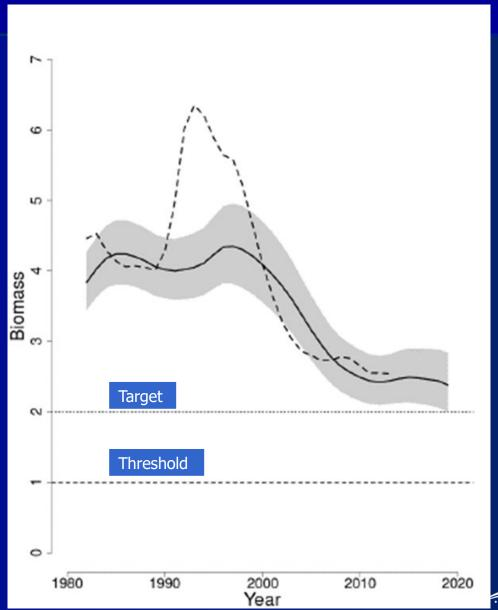
May 11, 2022

Today's Review (2023 Measures)

- Surfclam fishery info doc (fishery data update)
- Fishery performance report (both SCOQ)
- Staff recommendations for surfclam
- Repeat for ocean quahog...
- Received Level 3 SC and Level 1 OQ
 Management Track Assessments 2 years ago

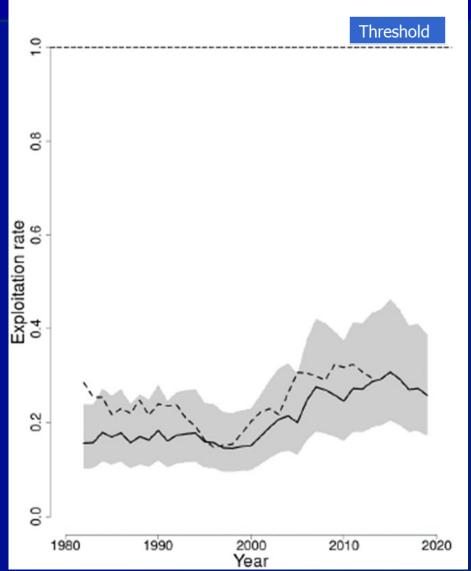


Surfclam Biomass

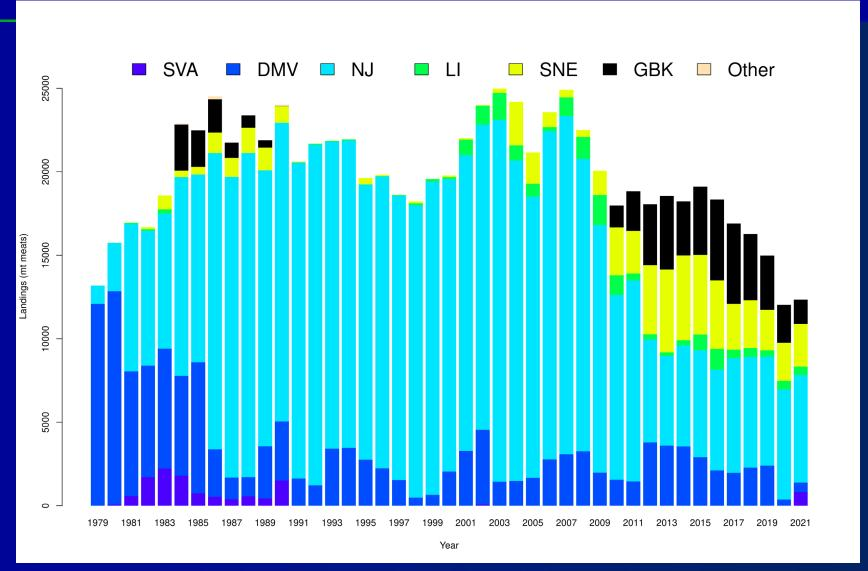




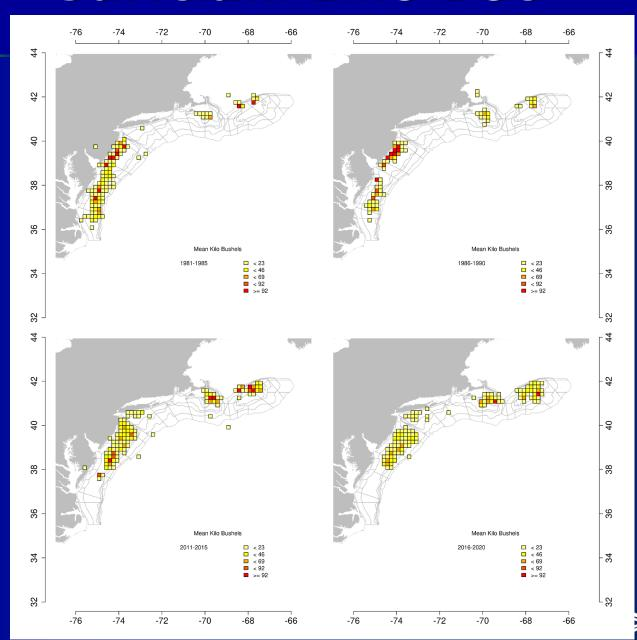
Surfclam Fishing Mortality



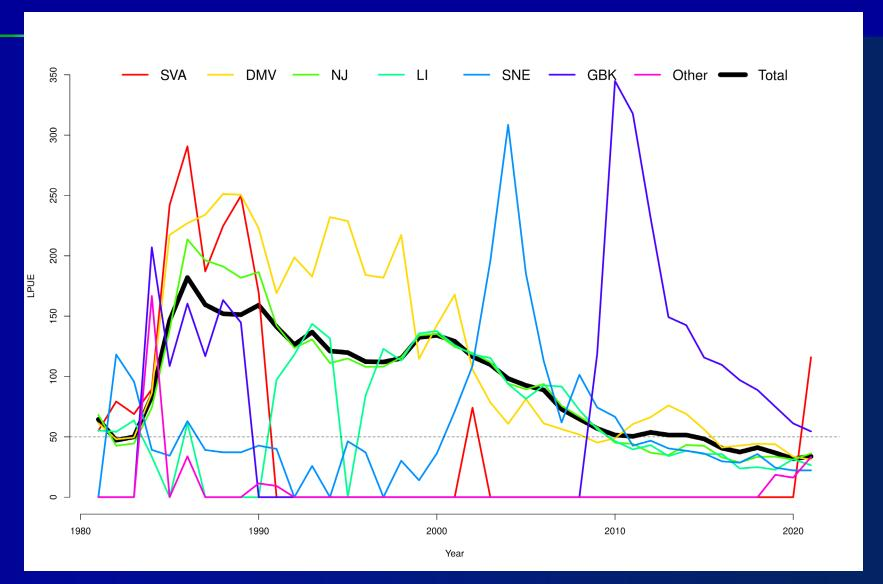










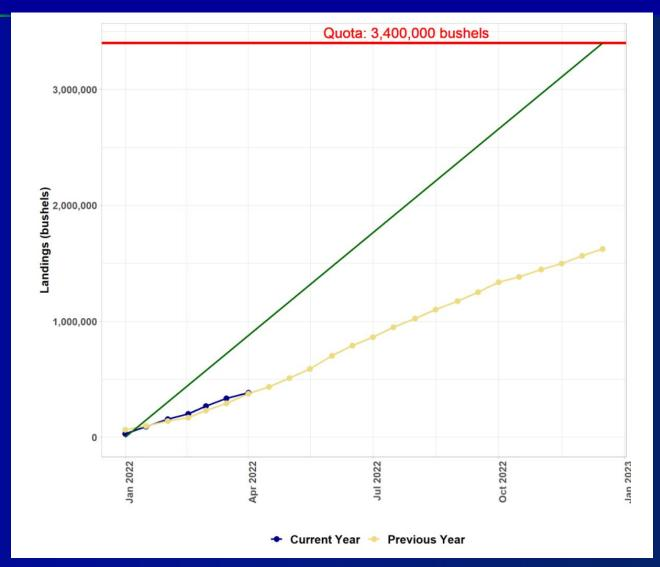




- 2021: 41 vessels (2 less that 2020)
- 8 processors/dealers SCOQ in 5 states
- Increase in overall ex-vessel value
 - \$24 million in $2\overline{021}$
 - Up \$1 million from 2020



Surfclam Landings (thru April 20)





- Covers both SCOQ
- Advisors met April 19, 2022
- Asked series of trigger questions



- AP identified several "Critical Issues"
- Also note, advisors would like status quo quotas (quota stability = fishery/market stability)



- Regulations for shellfish safety have been updated by FDA.
- NOAA Fisheries has not addressed these changes on Georges Bank - preventing access to fishing areas unnecessarily.
- NOAA Fisheries/GARFO has not yet acted to modify these unnecessary shellfish safety area closures in a timely manner.
- AP requests Council send a letter to NOAA Fisheries and the appropriate public heath safety groups (in NOAA and FDA).



■ A. COVID-19:

- Sales to restaurants (foodservice) was low for 2020 and in 2021.
- Clam industry has seen a ramp up in food service demand, so COVID not a huge issue for 2022 in this sector.
- Demand is high but limitations in terms of the amount of product available (i.e., able to sell more than can be produced).
- Industry anticipates that as if inventories grow, they would be able to sell the addition product.

B. Research:

- Important Council support research in Great South Channel Habitat Management Area (Nantucket Shoals/Southern New England area)
- Lack of access in this area is challenge for industry and has negatively impacted catch rates.
- Advisors would like to see Councils work on issue.
- Industry members are frustrated with their lack of ability to work through Exempted Fishing Permit program.



B. Research:

- Time components of the GSCHMA access areas (seasonal restrictions for cod) should be revisited.
- AP recognizes that Councils have taken initial steps, but industry does not feel it is being addressed.
- AP requests the MAFMC make this issue a priority under their responsibilities to SCOQ Fishery Management Plan.
- AP also recommends the MAFMC follow up with NEFMC to conduct a cross Council workshop on the issue.




- Other Important Issues:
 - The SCOQ AP would like to request that surfclam and ocean quahog AP members have two seats on Fishery Management Act Teams (FMATs) for issues related to these fisheries.





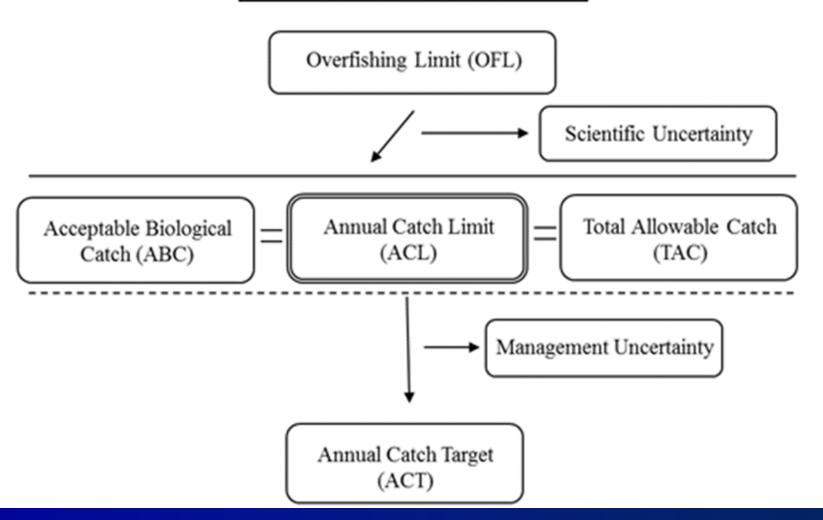
SSC Recommendation 2021-2026



- SSC-modified OFL probability distribution
- Coefficient of variation (OFL CV) of 100%
- Based on report for Level 3 ManagementTrack Assessment
- 2021 p*=0.47



Atlantic Surfclam Flowchart





Surfclam SSC/Council Recommendations

Year	OFL	ABC	ACL	ACT	Commercial Quota
2021	51,361 mt	47,919 mt	47,919 mt	29,363 mt	26,218 mt
2022	48,202 mt	44,522 mt	44,522 mt	29,363 mt	26,218 mt
2023	45,959 mt	42,237 mt	42,237 mt	29,363 mt	26,218 mt
2024	44,629 mt	40,946 mt	40,946 mt	29,363 mt	26,218 mt
2025	44,048 mt	40,345 mt	40,345 mt	29,363 mt	26,218 mt
2026	43,886 mt	40,264 mt	40,264 mt	29,363 mt	26,218 mt



Surfclam Staff Recommendations

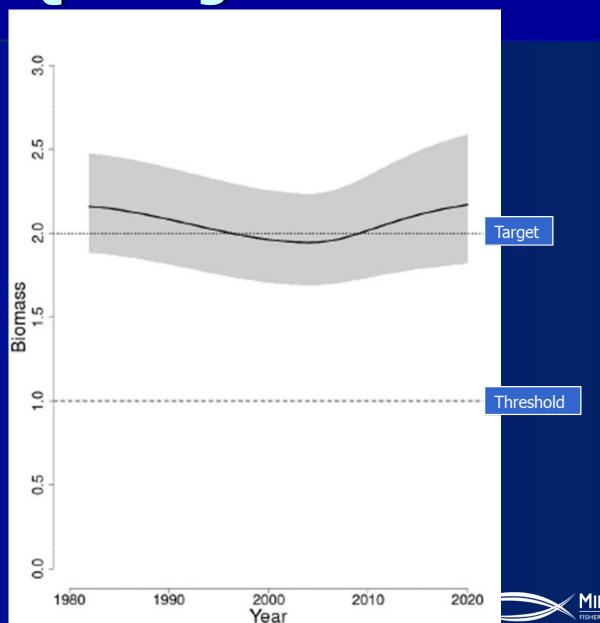


- No changes to measures for 2023
 - Council will need
 motion to recommend
 RA suspend minimum
 size (required
 annually)

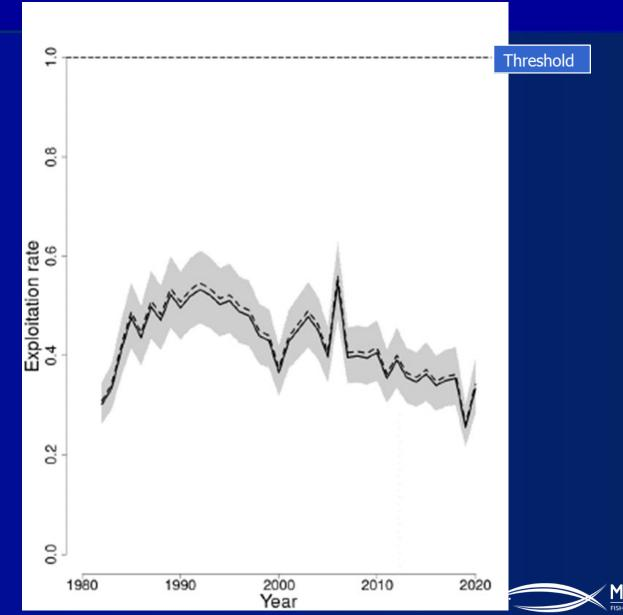
Really need a new staff holiday picture! Jan retired, Matt w/ WPFMC, Tori and Hannah (not pictured) are new MAFMC staffers.

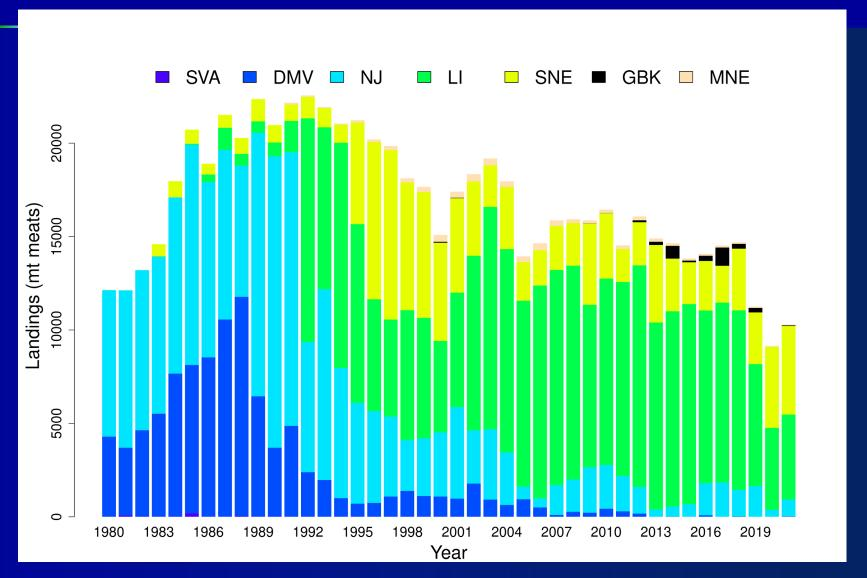


Quahog Biomass

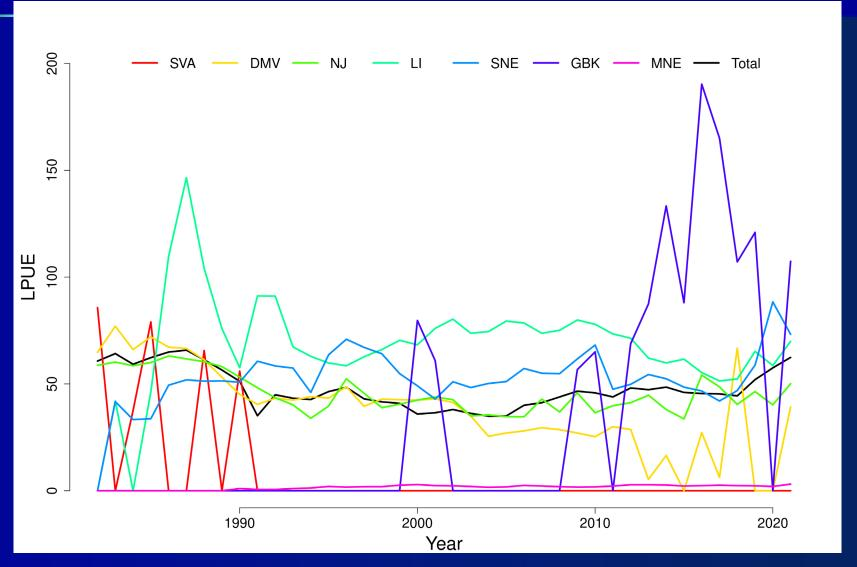


Quahog Fishing Mortality

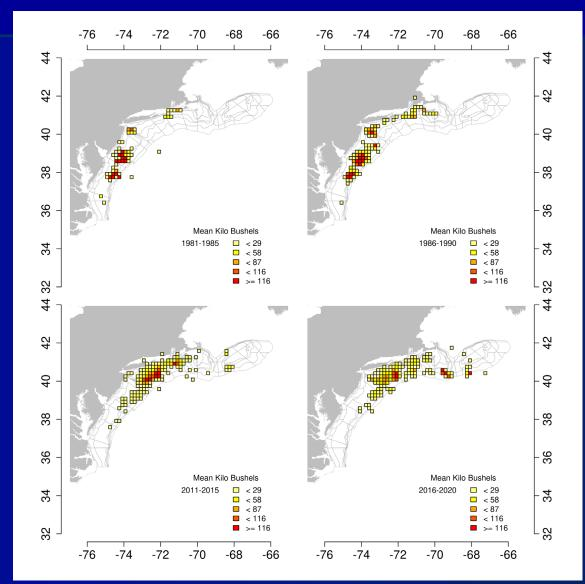










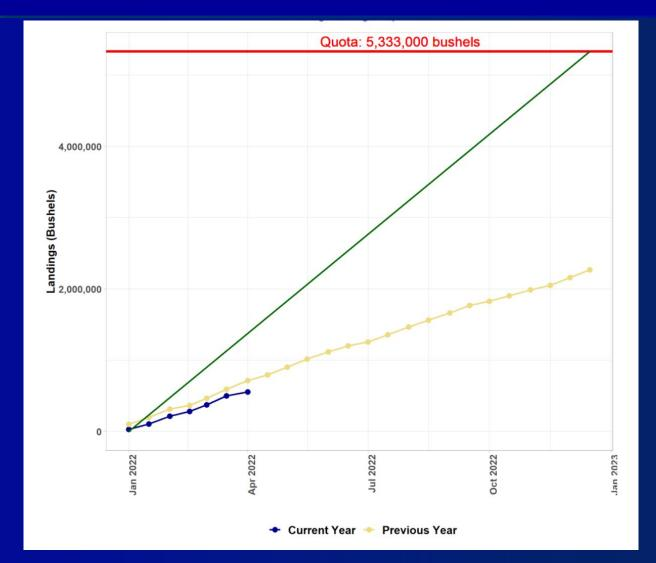




- 2021: 16 non-ME vessels, 3 ME
- 8 processors/dealers of SCOQ in 5 states
- Increase in overall ex-vessel value
 - \$18 million in 2021
 - Up \$2 million from 2020

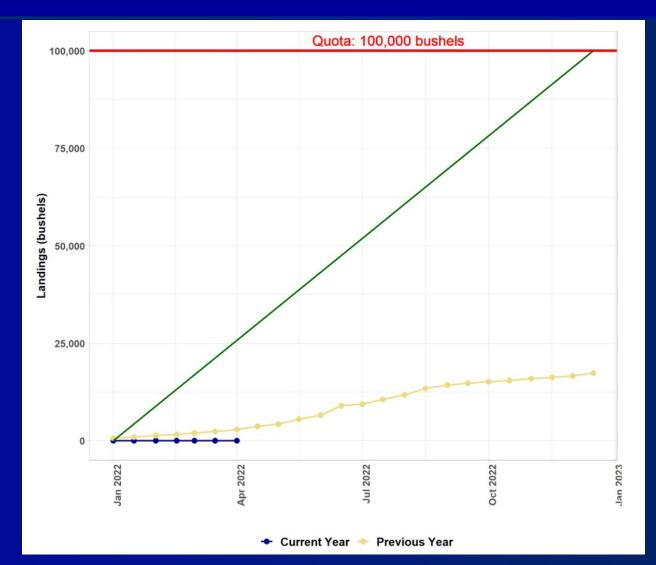


Quahog Landings — Non-Maine (thru April 20)





Quahog Landings — Maine (thru April 13)





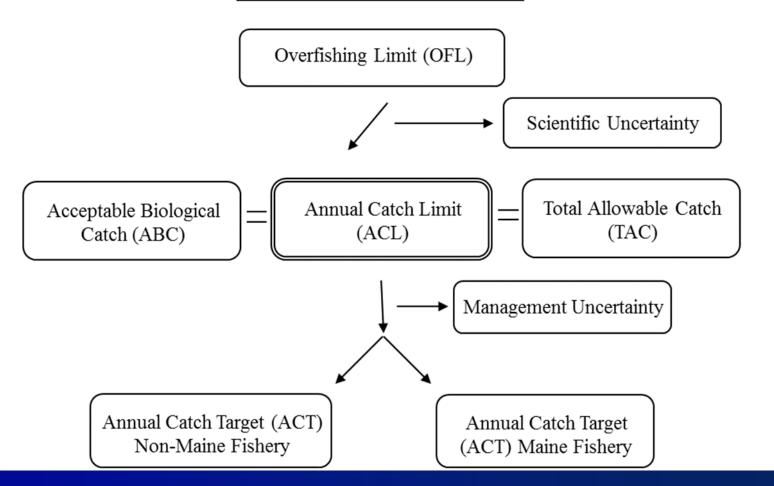
SSC Recommendation 2021-2026



- SSC-modified OFL probability distribution
- Coefficient of variation (OFL CV) of 100%
- Based on report for Level 1 ManagementTrack Assessment
- 2021 p*=0.49



Ocean Quahog Flowchart





Quahog SSC/Council Recommendations

Year	OFL	ABC	ACL	ACT*	Commercial Quota*
2021	44,960 mt	44,031 mt	44,031 mt	25,924 mt	24,689 mt
2022	45,001 mt	44,072 mt	44,072 mt	25,924 mt	24,689 mt
2023	45,012 mt	44,082 mt	44,082 mt	25,924 mt	24,689 mt
2024	44,994 mt	44,065 mt	44,065 mt	25,924 mt	24,689 mt
2025	44,948 mt	44,020 mt	44,020 mt	25,924 mt	24,689 mt
2026	44,875 mt	43,948 mt	43,948 mt	25,924 mt	24,689 mt

^{*} For combined Maine and non-Maine quahog fishery.



Quahog Staff Recommendations

No changes to measures for 2023



