

Mid-Atlantic Fishery Management Council

800 North State Street, Suite 201, Dover, DE 19901 Phone: 302-674-2331 | FAX: 302-674-5399 | www.mafmc.org P. Weston Townsend, Chairman | Michael P. Luisi, Vice Chairman Christopher M. Moore, Ph.D., Executive Director

MEMORANDUM

Date: January 25, 2024

To: Council

From: Jessica Coakley and José Montañez, Staff

Subject: Atlantic Surfclam and Ocean Quahog Species Separation Requirements

Amendment – Draft Public Hearing Document

At this meeting, the Council will review the draft Public Hearing Document for the Atlantic Surfclam and Ocean Quahog (SCOQ) Species Separation Requirements Amendment that has been prepared by the Fishery Management Action Team (FMAT). The Council could consider approving the document, and may choose to select a preferred alternative prior to soliciting additional public input. If approved, Council staff would schedule public hearings and provide notification of an open public comment period, after which comments received would be summarized and provided to the Council for consideration.

The SCOQ Committee and Advisors are scheduled to meet jointly prior to this meeting, on February 5 via webinar, to review the draft Public Hearing Document. A summary of meeting outcomes will be available prior to Council discussion and any outcomes and/or Committee motions will be provided as part of the staff presentation.

SPECIES SEPARATION REQUIREMENTS AMENDMENT

AMENDMENT XX TO THE ATLANTIC SURFCLAM AND OCEAN QUAHOG FISHERY MANAGEMENT PLAN

Public Hearing Document

January 2024

Mid-Atlantic Fishery Management Council in cooperation with

the National Marine Fisheries Service (NMFS)

Council Address
Mid-Atlantic Fishery Management Council
800 North State Street, Suite 201
Dover, DE 19901

NMFS Address
Greater Atlantic Regional Fisheries Office
55 Great Republic Drive
Gloucester, MA 01930





Opportunities to Comment

The Mid-Atlantic Fishery Management Council (Council) is requesting public comments on a draft action ("amendment") to modify the species separation requirements in the Atlantic surfclam and ocean quahog fisheries. This action would modify regulations to address the increased occurrence of mixed surfclam and quahog catches in these fisheries. The Public Hearing Document describes a range of management approaches ("alternatives") that could address this issue and provides a summary of associated impacts. The Council will consider public input on the alternatives described in this document at the XXX Council Meeting and recommend an alternative to NOAA Fisheries for review and rulemaking.

Public Hearings

Comments may be submitted at any of the following public hearings:

- 1. **TBD in-person**. (Philadelphia, Pennsylvania).
- 2. **TBD in person**. (Rhode Island or Massachusetts).
- 3. Online webinar.

Written Comments

Written comments may be submitted by any of the methods listed below. Comments must be received by 11:59 p.m. on XX, XX, 2024.

- Email to: jcoakley@mafmc.org (use subject "SCOQ Species Separation")
- Online at: https://www.mafmc.org/comments/scoq-species-separation
- Mail to: Chris Moore, Ph.D., Executive Director, Mid-Atlantic Fishery Management Council, 800 North State Street, Suite 201, Dover, DE 19901. Mark the outside of the envelope "SCOQ Species Separation."

Tips for Providing Public Comment

We value your input. To be most effective, we request that your comment include specific details as to why you support or oppose a particular proposed approach.

Specifically, please address the following:

- Which proposed alternatives do you support, and which do you oppose?
- Why do you support or oppose them?
- Is there any additional information you think should be considered?

Questions? Contact Jessica Coakley at: jcoakley@mafmc.org or 302-526-5252.

1.0 EXECUTIVE SUMMARY

The purpose of this action is to modify the species separation requirements in the Atlantic surfclam and ocean quahog fisheries. This action would amend the Fishery Management Plan (FMP) and modify fishery management regulations to address the issue of mixed surfclam and quahog catches that are currently occurring onboard vessels, an issue raised by the clam fishing industry. The mixing of catches in these fisheries has created issues associated with the reliability and quality of the catch data being collected, creates additional challenges related to accurate tracking of allocation use in these fisheries, and complicates the enforceability of the regulations. In addition, industry has indicated that mixing clam catches makes it difficult to comply with existing management regulations that require only single species declared trips. In fact, the increasing frequency of mixed catches in these fisheries has the potential to impact onboard fisheries operations, creating logistical and economic challenges in the long-term that need to be addressed. As such, regulatory changes are needed to improve data collection and management of the Atlantic surfclam and ocean quahog Individual Transferable Quota (ITQ) programs.

This document details the management alternatives being considered and the impact of those alternatives. How well they address the issues related to reliability and quality of the catch data, accurate allocation tracking, and ability to enforce the requirements and verify the catch are detailed in Box ES-1 below.

High, moderate, and low indicate how well the alternative addresses that specific issue. For example, an alternative may create difficulties with allocation tracking, and therefore be ranked low (l), or an alternative may be much easier to enforce than others and be ranked high (h) in that category. Some alternatives may be more or less expensive to implement, and cost is qualitatively noted as low cost "\$" to high cost "\$\$\$." In addition, the practicability of the alternative is noted in Box ES-1 as well.

Box ES-1. Summary of the species separation requirements alternatives under consideration; High (H), Mod (M), Low (L).

Alternatives	Brief Description of Alternatives	Catch Monitoring (H, M, L)	Allocation Tracking (H, M, L)	Enforceability (H, M, L)	Cost (\$ to \$\$\$)	Practicability
Alternative 1 (No Action/Status Quo)	No changes would be made to the current regulations for surfclam and ocean quahog.	Low	Low	Low	N/A	Industry and the Surfclam and Ocean Quahog Committee have noted that action is needed, and that no action would not address the issue.
Alternative 2 (Require Onboard Sorting, No Mixing in Cages)	Current regulations would be modified to explicitly require onboard sorting and reporting of all discards.	Mod	Mod	Mod	\$\$	Industry has stated that fully sorting is not a practicable solution for their vessels and/or processor groups.
Alternative 3 (At-Sea Observing and Monitoring of Catch Disposition)	Current regulations would be modified to implement onboard sampling protocols developed by NOAA Fisheries to determine catch and discards onboard the fishing vessel for each monitored trip.	High	High	High	\$\$\$	Other limited access programs with mixed catch/discard issues have similar programs (i.e., Groundfish Catch Share Sectors, Pacific Groundfish), making this a practicable solution.
Alternative 4 (Full Retention of Both Surfclam and Ocean Quahog; Sort at the Dealer)	Current regulations would be modified to require full retention of both clam species onboard the fishing vessel.	Mod	Mod	Low	\$\$	Industry has stated that sorting at the dealer is the most practicable for them; however, this is the least enforceable of the options compared to the no action.
Alternative 5 (Require Electronic Monitoring, Allow for Mix in Cages)	Current regulations would be modified to allow the mixing of both clam species within the cages with the implementation of a new onboard electronic monitoring (EM) program to assess catch composition.	High	High	High	\$\$\$ to \$	Not practicable as a solution in the short-term; this new EM program would require long- term development but could be practicable in the long-term.

2.0 LIST OF FREQUENTLY USED ACRONYMS, CONVERSIONS, AND DEFINITIONS

Frequently Used Acronyms

AP Advisory Panel

bu Bushels

EEZ Exclusive Economic Zone
EFH Essential Fish Habitat
EM Electronic Monitoring
ESA Endangered Species Act

eVTR Electronic Vessel Trip Reports FMAT Fishery Management Action Team

FMP Fishery Management Plan

GARFO Greater Atlantic Regional Fisheries Office

IFQ Individual Fishing Quota ITQ Individual Transferable Quota

MAFMC Mid-Atlantic Fishery Management Council (Council)

MMPA Marine Mammal Protection Act

MSA Magnuson-Stevens Fishery Conservation and Management Act

mt Metric Ton

NMFS National Marine Fisheries Service

NOAA National Oceanic and Atmospheric Administration

NEFOP Northeast Fishery Observer Program

R&D Research and Development

SERO NOAA Southeast Regional Fisheries Office

U.S. United States

VMS Vessel Monitoring Systems

Conversions

 $\overline{1}$ metric ton (mt) = 2,204.622 pounds (lb); 1 kilometer (km) = 0.621 miles; 1 meter (m) = 3.280 feet (ft); 1 centimeter (cm) = 0.393 inches; 1 Maine bushel = 11 lb meats (1.2445 ft³); 1 surfclam bushel = 17 lb meats (1.88 ft³); 1 ocean quahog bushel = 10 lb meats (1.88 ft³). Number of bushels divided by 32 = number of cage tags.

3.0 TABLE OF CONTENTS

1.0 EXECUTIVE SUMMARY	3
2.0 LIST OF FREQUENTLY USED ACRONYMS, CONVERSIONS, AND DEFINITIONS	5
3.0 TABLE OF CONTENTS	6
4.0 INTRODUCTION AND BACKGROUND	7
4.1 PURPOSE AND NEED	
5.0 MANAGEMENT ALTERNATIVES AND EXPECTED IMPACTS	9
5.1 ALTERNATIVE 1 - NO ACTION/STATUS QUO	
5.3 ALTERNATIVE 3 - AT-SEA OBSERVING AND MONITORING OF CATCH DISPOSITION	10
5.5 ALTERNATIVE 5 - REQUIRE ELECTRONIC MONITORING, ALLOW FOR MIX IN CAGES 5.6 ELIMINATION OF PHYSICAL TAGS TO TRANSITION TO AN ELECTRONIC (E-TAG) SYSTEM	11
5.7 CONSIDERED BUT REJECTED FROM FURTHER ANALYSIS	
6.0 EXPECTED IMPACTS	14
6.1 ALTERNATIVE 1 - NO ACTION/STATUS QUO	15
6.2 ALTERNATIVE 2 - REQUIRE ONBOARD SORTING, NO MIXING IN CAGES	
6.4 ALTERNATIVE 4 - FULL RETENTION OF BOTH SURFCLAM AND OCEAN QUAHOG; SORT AT THE DEALER	
6.5 ALTERNATIVE 5 - REQUIRE ELECTRONIC MONITORING TO ASSESS CATCH, ALLOW FOR MIX IN CAGES	
APPENDIX A	20

4.0 INTRODUCTION AND BACKGROUND

4.1 PURPOSE AND NEED

The purpose of this action is to modify the species separation requirements in the Atlantic surfclam and ocean quahog fisheries. This action would amend the FMP and make changes to the regulations to address the issue of mixed catches that are currently occurring onboard clam vessels. Regulations may be modified at various levels to address onboard or shoreside operations (e.g., sorting, monitoring, etc.) and other regulations as needed.

This action to update fishery regulations is needed because of the increased frequency of mixed catches in these fisheries, an issue raised by the clam fishing industry. Industry members have indicated that the mixing of catches creates challenges associated with existing management regulations that require only single species declared trips. The mixing of catches in these fisheries has created issues with the reliability and quality of the catch data being collected, and creates additional challenges related to accurate tracking of allocation use in these fisheries as well as the enforceability of the regulations. At present, a mix of clams is being caught and the non-target clam species (e.g., quahog on a surfclam trip or surfclam on a quahog trip) are being discarded atsea or landed in mixed clam cages and are not being reported as landings and/or discards consistently in vessel trip reports (VTRs), or as discards at the dealer. Therefore, regulatory changes are needed to improve data collection and monitoring of the surfclam and ocean quahog catches. This is also inconsistent with the ITQ system which requires tags and allocation for each species landed. No enforcement or monitoring of these mixed catches is occurring, and enforcement continues to rely on cage tagging as a primary means of verifying the catch. Finally, industry and survey data (Appendix A) indicate that the overlap of these species distributions is increasing.

4.5 BACKGROUND ON THIS ACTION

Industry representatives recommended that the Council address issues related to the mixing of surfclam and ocean quahog landings in the fishery. The current regulations do not allow for both surfclam and ocean quahog to be landed on the same trip or to be placed in the same cages. Separate trip and cage tagging requirements were implemented as part of the ITQ system to allow landings to be tracked separately, and to eliminate incentives to use less expensive quahog tags for surfclam cages on the same trip. Industry noted that they currently avoid areas where species co-occur to the extent possible because mixed catches are undesirable, as processors can only process one species at a time. Despite both regulatory and economic incentives to avoid mixed catches, industry has indicated that this issue needs to be addressed through regulation because mixing of these clams is occurring more frequently, and it may become a larger problem in the future due to climate change. For more details on this mixing issue see Appendix A. In addition, the Council recognizes there are catch monitoring and enforcement issues associated with mixed catches of surfclam and ocean quahog. At present, no enforcement or monitoring of these mixed catches is occurring – therefore, data is not being collected in a manner consistent with the requirements of these ITQ fisheries. As a result, the Council has prioritized development of this action to address this issue.

The Council was approached by the fishing industry in 2018 and asked to consider an enforcement waiver so that both species could be landed on the same trip and in the same cage. The Council added this issue to its 2020 Implementation Plan that identifies its work priorities. The Council began the process of exploring possible modifications to the species separation requirements in these fisheries in early 2020 with the formation of a Fishery Management Action Team (FMAT). In November 2021, the FMAT provided a discussion paper that presented 9 options that could be further explored as approaches to address this issue to the Committee and Advisory Panel (AP) at a December 6, 2021 meeting. In the meeting summary it was noted that, "members of the AP indicated they were supportive of an approach like Option #3 (Modify Regulations to Require Onboard Sorting and Allow Mixed Trips) as a first step, which would require onboard sorting and separation of clams by species (surfclam or quahog) when cages are filled on board the vessel, and then taking a research and development (R&D) approach to look at other longer-term solutions (like Option #6 or other options that address long-term monitoring)."

Therefore, the Committee passed the following motion by unanimous consent: "I move that the Committee forward the recommendation of the AP and Committee as discussed Dec 6 (i.e., proposal of option 3 [required onboard sorting] and longer-term R&D such as EM type of solution), to the full Council for consideration." At the December 2021 Council Meeting, the Council also passed a similar motion "Move to initiate an Amendment that considers short-term solutions to species separation including white paper option 3. Also request that the Council/NEFSC staff explore the feasibility of longer-term solutions for monitoring (such as electronic monitoring testing on the clam survey)."

In 2022, development continued on an Amendment with 3 action alternatives included; the primary alternative that at the time was supported by Industry members (onboard sorting into cages) and two other potential alternatives to bracket the range of expected impacts and costs for the NEPA analysis (i.e., the development of a shoreside monitoring program and a longer-term solution of electronic monitoring). That document was taken out for public comment in October 2022, and industry members indicated that onboard sorting was not a feasible option nor were other alternatives contained within the action.

In December 2022, the Council reviewed public comments and agreed to postpone final action on the Amendment to allow time for development of additional alternatives. The FMAT met in January 2023 with the Surfclam and Ocean Quahog AP to solicit input on additional alternatives that are <u>summarized here</u>. The FMAT met again in April 2023 with port agents, enforcement experts, and NOAA Greater Atlantic Regional Fisheries Office (GARFO) data management experts (Analysis and Program Support Division) to gather additional input, including taking public comment from a number of industry and AP members.

On September 15, 2023 that <u>summary</u> and other background information were provided to the Surfclam and Ocean Quahog Committee and AP, during a joint webinar meeting <u>summarized here</u>. The Committee did not make any motions during this meeting.

5.0 MANAGEMENT ALTERNATIVES AND EXPECTED IMPACTS

This action considers a range of alternatives to address changes to the species separation requirements in the surfclam and ocean quahog fisheries. In recognition of the diversity of potential solutions to this issue, a range of possible options for management measures ("alternatives") were developed for consideration. This approach complies with the statutory requirements of the NEPA to include a range of alternatives when evaluating the environmental impacts of federal actions.

Comprehensive descriptions of the current regulations for surfclam and ocean quahog as detailed in the Code of Federal Regulations (CFR) are available, respectively, at:

https://www.fisheries.noaa.gov/species/atlantic-surfclam and

https://www.fisheries.noaa.gov/species/ocean-quahog.

5.1 Alternative 1 - No Action/Status Quo

Under this alternative, no changes would be made to the current regulations for surfclam and ocean quahog. This means the current requirements that state that only single species declared trips are permitted (i.e., a trip must be declared under the Vessel Monitoring System (VMS) as a surfclam or ocean quahog trip) and only that declared species may be landed and placed in cages on board the vessel, will remain in place. This alternative assumes that each ITQ tagged cage only contains the target species. Industry has indicated that this creates an issue with compliance, as current regulations do not allow for mixed surfclam and quahog landings and they are finding it difficult to avoid mixed catches.

5.2 Alternative 2 - Require Onboard Sorting, No Mixing in Cages

Under this alternative, changes would be made to the current regulations for surfclam and ocean quahog. On a declared surfclam trip, onboard sorting would be <u>explicitly</u> required to ensure the cages onboard the vessel are filled with surfclam only, and the cages onboard are all tagged as surfclam. All discards of ocean quahog, or other species, must be reported on the electronic Vessel Trip Reports (eVTRs).

On a declared ocean quahog trip, onboard sorting would be required to ensure the cages onboard the vessel are filled with ocean quahog only, and the cages onboard are all tagged as ocean quahog. All discards of surfclam, or other species, would be reported on the eVTRs.

These measures are intended to ensure there is a precise and accurate representation of catch to support the stock assessment and set catch limit levels that prevent overfishing and determine when catch limits are exceeded. When regulations were first implemented in these ITQ fisheries in 1990, there was less habitat overlap between surfclam and ocean quahog, and more high density inshore surfclam beds were available to be fished. Therefore, a fishing trip could be prosecuted without encountering large numbers of the other clam species. As such, the regulations for separate trips did not explicitly require sorting in the regulations, although it is implied as written in the regulations that sorting is needed. In addition, discarding was not or was only minimally reported. Current regulations require the discards of other species to be reported on eVTRs. No other changes would be made to the current regulations and all data reporting requirements would still apply.

5.3 Alternative 3 - At-Sea Observing and Monitoring of Catch Disposition

Under this alternative, changes would be made to the current regulations for surfclam and ocean quahog. An at-sea catch monitoring program would be required to improve the accuracy of collected catch data (landings and discards) and catch accounting. These measures are intended to ensure there is a precise and accurate representation of catch to support the stock assessment and set catch limit levels that prevent overfishing and determine when catch limits are exceeded. In addition, this approach would provide detailed information to understand the scale and scope mixing of the catch (including discards going overboard, and the extent of mix within cages to be landed) during current fishing operations.

The at-sea catch monitoring coverage target would be at least 90 percent of total annual trips for 3 years. If funds were not available, the coverage level could be determined to be less by NOAA Fisheries. At-sea monitors would follow onboard sampling protocols developed by NOAA Fisheries to determine catch (both landings and discards) onboard the fishing vessel for each monitored trip.

Vessels fishing shoreward of 30 m (98 feet) would be exempt from this requirement, as ocean quahogs are rarely found shallower than this depth (Hennen, Dan, NMFS/NEFSC, Personal Communication November 13, 2023). NOAA Fisheries would work with enforcement to develop straight line boundaries of the 30 m (98 feet) contour to facilitate ease of enforcement.

Those vessels willing to implement an EM/audit model (approved by NOAA Fisheries) could be exempt from carrying an at-sea monitor if they measure all clam discards (non-target clams and other species) under a camera prior to discarding and in view of cameras at designated discard control points on their vessel. The vessel operator would estimate the total weight of clam discards on an eVTR and submit the video footage to the EM service provider. The EM service provider would review trips selected for audit and develop an independent estimate of discards for the trip.

Exclusions from the monitoring requirement would be permitted for vessels already carrying Northeast Fishery Observer Program (NEFOP) observers.

The Council will review this information after two full years of catch data are available (in year 3) to determine if changes are warranted to the program and how well the monitoring program improved catch data accuracy while maximizing the value of the data and minimizing costs.

Under this program all trips would still be required to declare a VMS surfclam or ocean quahog trip (the intended target) and the cages would be required to be tagged prior to removal from the vessel, based on the declared target species. Changes may be required to the current ITQ program to account for the amount of non-target discards at-sea and/or brought to shore in the cages given the ITQ for both these fisheries is fully allocated. In addition, a portion of the costs associated with this new program would be recovered through the cost recovery program.

5.4 Alternative 4 - Full Retention of Both Surfclam and Ocean Quahog, Sort at Dealer

Under this alternative, changes would be made to the current regulations for surfclam and ocean quahog. On a declared surfclam or ocean quahog trip, full retention of both clam species on board the vessel once the dredge material has moved through the shaker would be required. All cages onboard the vessel would be tagged based on the target trip species declared (i.e., surfclam or ocean quahog).

At the dealer facility, each fishing trip would be separated and sorted separately with all non-target clam species volumes sorted and reported for that trip using a standardized protocol to be developed and approved by NOAA Fisheries.

Changes may be required to the current ITQ program to account for the amount of non-target discards at-sea and/or brought to shore in the cages given the ITQ for both of these fisheries is fully allocated.

5.5 Alternative 5 - Require Electronic Monitoring, Allow for Mix in Cages

Under this alternative, changes would be made to the current regulations for surfclam and ocean quahog. Under this alternative, on a declared surfclam or ocean quahog trip, the mixing of both clam species within the cages would be permitted with the implementation of onboard EM requirements to assess the catch composition on those trips (i.e., electronically quantify the catch). However, all trips would still be required to declare a VMS surfclam or ocean quahog trip (the intended target) and the cages would be tagged prior to removal from the vessel, based on the declared target species.

New EM regulations would be developed to require electronic inspection of the clams prior to the cages being filled – ideally the material would be inspected while traveling down the belt from the dredge to the cages. To capture the bulk of the catch, full retention of both clam species on board the fishing vessel once the dredge material has moved through the shaker would be required. This is a longer-term solution as it would require substantial technical development over several years to test and deploy this new technology to ensure that the catch can be accurately and precisely monitored. In addition, a portion of the costs associated with this new program would be recovered through the cost recovery program.

Changes may be required to the current ITQ program to account for the amount of non-target discards at-sea and/or brought to shore given the ITQ for both of these fisheries is fully allocated. In addition, a portion of the costs associated with this new program would be recovered through the cost recovery program.

5.6 Elimination of Physical Tags to Transition to an Electronic (e-Tag) System

The fishing industry raised the issue of eliminating the physical tags for tracking allocation in this fishery in lieu of an electronic tag. The industry also indicated a desire to be able to track and receive credit for partially filled cages of surfclam and/or quahog (i.e., not be charged a full 32-bushel tag for portions of cages that are not the intended target clam species). At present, partial use of tags would be problematic for tracking in the GARFO databases, including the inability to

relate different databases to one another and account for the extensive amount of allocation movement (i.e., leasing and transfers that occur each year), which is unique to the surfclam and ocean quahog ITQ fisheries.

The NOAA Southeast Regional Fisheries Office (SERO) underwent a major data modernization process and has been shifting towards enhanced tracking capabilities for their databases. SERO has built and maintained an electronic catch share program that uses a relational database backend structure with a web-based front-end platform. The underlying back-end structure developed for the Gulf of Mexico Individual Fishing Quota (IFQ) Red Snapper and Grouper-Tilefish programs, was also successfully modified to account for the needs of the Highly Migratory Species' Bluefin Tuna Individual Bycatch program and a pilot study for the Gulf of Mexico Headboat Collaborative program. Each of these programs had unique and different requirements from the base model, but modifications were made to suit the needs of each program. This approach is also being considered as a starting point for an electronic Wreckfish ITQ program in the SERO region. One of the key aspects of the base catch share electronic system method is a direct connection and relationship with the permits managed by SERO. The current catch share system streamlines access with the permits database. The ability to link with the permits database could be used to create a more efficient method to track participation in the program, link participant attributes with transactions, and link shareholders directly to landings and the vessels used to land the fish. Another benefit of an electronic system would be the ability to increase the efficiency and timeliness of program resource distributions and transactions (i.e., such as transfers). Enforcement of the program could also be improved by using an electronic online system. Other catch share programs in the Southeast region use the electronic nature of the program to send notifications to enforcement about landings.

While the initial creation of such a system may create a short-term administrative burden on NOAA Fisheries, the benefits of such a system are evident. The initial set-up costs for the SERO system were very high (millions of dollars).

Managing the SERO catch share programs post implementation requires approximately 4 full-time staff (2.5 Staff Overall plus 1 Staff for analysis at SERO; 0.5 NEFSC staff for Wreckfish Program which is very small). All the catch share program fisheries in the SERO region collect the maximum cost recovery amount (3 percent) for each of these fisheries to support their management programs.

The Council could request GARFO to develop a similar system for the surfclam and ocean quahog ITQ fisheries.

5.7 Considered but Rejected from Further Analysis

Allow Trips to Land Both Species under a Combined Trip Declaration

Prior alternatives included the creation of a new VMS category to allow for trips to land both species under a "combined trip" in addition to the single species trip declarations under VMS. Currently, a trip must be declared under VMS as a surfclam trip or ocean quahog trip indicating which species is being targeted. In discussion with Office of Law Enforcement staff, they noted the importance of those trip declarations in terms of noting the intended species target even if

another species was being caught; therefore, this new combined VMS category was considered but rejected from further analysis.

Partial Sorting on Vessel and Further Sorting at Dealer

Partial sorting onboard the vessel, and then further sorting at the dealer facility was considered but rejected from further analysis. There are issues with tracking and reconciling both the catch on board the vessel with the dealer reports and the allocation tracking in this fishery. It is extremely difficult for anyone, including enforcement, to go through the cages once they have been filled – therefore verification of what constitutes a sorted cage versus an unsorted cage would be nearly impossible to determine.

Port/Shoreside Monitoring

The creation of a new shoreside sampling program with sample sizes adequate to assess catch composition to support the stock assessment was considered but rejected from further analysis. This would be a costly endeavor. This program could allow for accurate ITQ catch accounting for both surfclam and ocean quahog. Through a carefully designed, representative sampling system, port samplers would need to enter processing dealer facilities to conduct sampling which may interrupt processing and other operations and present other health or safety issues within the facility. In addition, this does not address the issue of getting information on total catch, including the discarding of non-target clam species at sea which is occurring but not presently reported or recorded in the catch information.

6.0 Expected Impacts

The following summarizes impacts on those physical, biological, and human components of the environment if any of the action alternatives considered in this document were to be implemented. The occurrence of two clam species (surfclam and quahog) in fishing vessel catch has created challenges relative to catch monitoring (both landings and discards) and ITQ allocation tracking, as well as enforceability of regulations. The following describes impacts relative to:

- Managed species (i.e., surfclam and ocean quahog)
- Physical habitat
- Protected species
- Human communities

As well, this section describes how well the alternative addressed:

- Catch monitoring and verification of the data,
- ITQ allocation tracking,
- and enforceability.

For reference, the alternatives described in section 5.0 are summarized here in Box ES-2.

Box ES-2. Brief Description of Alternatives.

Alternatives	Brief Description of Alternatives			
Alternative 1 (No Action/Status Quo)	No changes would be made to the current regulations for surfclam and ocean quahog.			
Alternative 2 (Require Onboard Sorting, No Mixing in Cages)	Current regulations would be modified to <u>explicitly</u> require onboard sorting and reporting of all discards.			
Alternative 3 (At-Sea Observing and Monitoring of Catch Disposition)	Current requirements would be modified to implement onboard sampling protocols developed by NOAA Fisheries to determine catch and discards onboard the fishing vessel for each monitored trip.			
Alternative 4 (Full Retention of Both Surfclam and Ocean Quahog; Sort at the Dealer)	Current requirements would be modified to require full retention of both clam species on board the fishing vessel.			
Alternative 5 (Require Electronic Monitoring, Allow for Mix in Cages)	Current regulation would be modified to allow the mixing of both clam species within the cages with the implementation of a new onboard electronic monitoring (EM) program to assess catch composition.			

The alternatives presented in this document (i.e., to modify species separation requirements) are not expected to have impacts on certain aspects of the overall prosecution of these fisheries. They are not expected to impact current overall catch limits and landing levels for the targeted species in the short-term or fishing methods while the hydraulic clam dredge gear is being deployed to catch surfclam and ocean quahog on the seafloor. However, while the overall scale and scope of these two fisheries may not change, there may be impacts to the distribution of the fishery because of the alternatives selected; however, those impacts are difficult to assess. Industry members have indicated they try to avoid mixed beds of surfclam and ocean quahog because the processors only process one species at a time. Surfclam only beds are more likely to occur closer to shore. However, as nearshore surfclam beds have been fished down and surfclam beds have shifted deeper, the fishery is increasingly fishing deeper to obtain higher surfclam landings per unit effort. There is no data to assess how and if each processor/vessel fishing group (with different facilities and vessel configurations) are working to avoid the mixed catch, how they assess tradeoffs between maintaining target species landings per unit effort rates and dealing with a mixed catch, how much sorting and discarding of non-targets is happening on the vessel versus in the processing facility, and how those behaviors have changed or may continue to change over time.

The following alternatives are not expected to change the level of impacts to habitat, therefore the surfclam and ocean quahog fisheries would be expected to have minor, negative impacts on habitat, including essential fish habitat (EFH) because of the ongoing prosecution of these fisheries. In addition, there have never been documented interactions between protected species (Endangered Species Act (ESA)-listed and/or Marine Mammal Protection Act (MMPA) protected) and the primary gear type (i.e., clam dredge) used to prosecute the fisheries; for this reason, no protected species impacts are expected from any of the alternatives below.

The following alternatives are expected to impact other aspects of the environment such as the target species, and human communities, including aspects of on-vessel fishing and shoreside operations and are noted in the discussion that follows.

6.1 Alternative 1 - No Action/Status Quo

Under alternative 1 there would be no changes to the current species separation requirements as established in the FMP and regulations. This alternative would fail to address the issue of mixed catches in these fisheries that was brought to the Council's attention by fishing industry members.

While industry members have indicated they are presently avoiding fishing in areas that produce high levels of mixed catches, there is the potential that the extent of mixing and overlap of both surfclam and ocean quahog will continue to increase as water temperature continues to rise and species distributions continue to shift. At present, discarding of non-target clams (quahog on surfclam trips and vice versa) on board fishing vessels and disposal of them at the processing facilities is occurring, but are not being reported or recorded as part of the catch. Industry has indicated this is mainly an issue of ocean quahog being discarded on surfclam trips, because as surfclam have shifted deeper they are overlapping more with quahog habitat and there are fewer high-density surfclam only clam beds available to fish on. The failure to document and collect data on the extent of mixed clam catches on board vessels would continue to degrade the data collected to support the management of the surfclam and ocean quahog ITQ fisheries.

Catch monitoring and verification of the catch data would be poor because of the failure to collect consistent information about the catch of both clam species (i.e., rated as low quality). It was assumed to date that 32-bushel cages of a specific target clam species being landed on the vessel (reported on eVTRs) could be verified against dealer reports reporting purchases of 32-bushels cages of that target species – however this is not the case if an unknown mix is being landed. While allocation is being tracked using the ITQ tag-based system, it is difficult to know exactly how much of the content within each cage contains a mix, and this could result in under or overreporting of landings. As such the quality of the allocation tracking may be low depending on how much mix is occurring – and how hard the industry is working to avoid this mix given the current separation requirements. The ability to enforce the catches of surfclam and quahog would be rated as low under this alternative. In other fisheries with mixed catches, catch can be visually validated by enforcement when separated. However, in the surfclam and ocean quahog fisheries, while a total number of cages are visible and tagged, enforcement cannot visually estimate the cage contents and composition, nor can these standardized 32-bushel cages be dumped easily once filled given their substantial size and weight. Enforcement has for decades relied on the assumption that fishing trips are single species and tagged as such.

Unmonitored and potentially increased mortality could have impacts on sustainability of these clam species over time. The mortality rates for discarded clams would be expected to be 100 percent (Hennen, NMFS/NEFSC, Personal Communication January 16, 2024). Therefore, there could be long-term slight-negative to negative biological impacts to surfclam and/or ocean quahog stocks over time if increasing discarding and disposal results in increasing mortality on the resource. In addition, although it was noted that mainly quahogs are being discarded, as ocean quahog only beds are fished down there is the potential for increased surfclam discarding as well.

Further increases in mixed catches in these fisheries have the potential to increase onboard costs by requiring fishermen to undertake more effort to avoid mixed areas, increased voluntary sorting and discarding, or modifications to other practices on board that may slow onboard operations, resulting in increased operational costs to land a similar number of clams. Therefore, not taking action has the potential to result in socioeconomic impacts that range from slight negative at present to negative in the long-term.

6.2 Alternative 2 - Require Onboard Sorting, No Mixing in Cages

Under alternative 2, onboard sorting will be <u>explicitly</u> required and discards of clam species, as well as other species are to be reported on eVTRs (as currently required).

Explicitly requiring sorting and reporting of catch (both landings and discards) would allow for improved monitoring of the catch. These clam fisheries still present challenges in terms of catch verification as enforcement cannot visually estimate the cage contents and composition nor can these standardized 32-bushel cages be dumped easily once filled given their size and weight. Extensive trucking to processing facilities makes off-site validation challenging for enforcement as the product is often trucked long distances from the port. However, reinforcing the need to both sort and report the total catch and for cage contents on a fishing trip to be the target species (and tagged as such) should produce increased effort to sort and provide more reliable catch information even if verification is difficult. Verification of the catch would still rely on the assumption that after sorting the cages are filled with the target species and that the fishing trip eVTR has accurately

captured and quantified any discards that went overboard, and those landings can be reconciled with the dealer reported landings of the target species. As such, the catch monitoring should be moderately improved when compared to the no action as well as the allocation tracking.

Industry has indicated they already do some level of voluntary sorting onboard the vessel when material travels down the conveyor belt on the deck prior to filling the cages, to remove items such as undesired clam species (current regulations already require the target clam species only in each ITQ tagged cage), rocks, and debris to prevent those from going to the processor/dealer. Onboard operations may need to slow down for some fishing trips because of the need to slow the conveyor belt to allow better sorting of the clam species and estimation of discards prior to placement of material in cages. As these vessels are already limited in terms of numbers of crew that can be carried on board, it is more likely that operations would slow versus the carriage of additional crew to sort. As such this may result in increased operating costs for some trips. This will likely only impact some trips, not all vessel/processor groups, and it will depend on the extent to which vessels are fishing in beds with surfclam and ocean quahog co-occurring. Industry members have indicated that fully sorting on board is not a practicable solution for their industry. Alternative 2 could provide positive impacts as it would allow for improvements in catch accounting that are necessary to manage these ITQ fisheries, as both surfclam and quahog cages on their respective fishing trips would need to be sorted and tagged accordingly and discards reported as required. Alternative 2 is expected to have negative impacts on the human communities, because of the potential for operating costs increases for some fishing trips and for some vessel/processor groups.

6.3 Alternative 3 - At-Sea Observing and Monitoring of Catch Disposition

Under alternative 3, implementing an at-sea catch monitoring program would ensure there is a precise and accurate representation of catch to support the stock assessment and provide detailed information to understand the scale and scope mixing of the catch (including discards going overboard, and the extent of mix within cages) which is presently not available. Current understanding of the extent of mixing includes some survey information on the composition of surfclam and ocean quahog on the seabed (Appendix A), and local knowledge provided by several industry members – although this information varies from some noting a little mixing, others lots of mixing, and differences in terms of where they note the issue is occurring – with some saying it's more of a southern issue off NJ, and others saying the mixing issue is extensive in New England waters as well. This at-sea data collection would provide high quality information collected during fishing operations for both catch accounting, provide an independent verification of catch to check against dealer reports and improve allocation tracking. This information is critical for a host of applications from assessment to evaluating fishery management measures and ensuring regulatory compliance. Enforcement could focus on ensuring compliance with the new program and ensuring any other requirements are met.

This alternative is likely to be expensive and would require more extensive development to ensure the program as designed meets it objectives – however several catch share and other limited access programs around the country with discard issues have implemented similar types of programs (e.g., Groundfish Catch Share Sectors, Pacific Groundfish, etc.) making this a practicable solution.

A total of 2,407 surfclam and ocean quahog trips were taken in 2022. If an estimated 50 percent of those total trips were monitored (excluding trips fishing shoreward of 30 m (98 feet)) at a cost

of \$800/day per monitor times \$1,400 per trip (based on average trip duration of 1.75 days/trip), this would cost \$1.7 million/per year. Current costs recovered for these ITQ fisheries vary each year, tending to be around 0.2 percent, and the full 3 percent per year would be about as \$1.2 million total.

Alternative 3 is expected to have negative impacts on the human communities, because of the potential for cost increases for processor groups; however, this depends on the extent to which the landings brought to their facility are mixed clam species. This alternative would also be expected to have positive impacts by providing detailed information on the catch (landings and discards) for both surfclam and quahog which will support the assessment of the stock and ability to effectively manage these resources sustainably.

6.4 Alternative 4 - Full Retention of Both Surfclam and Ocean Quahog; Sort at the Dealer

Under alternative 4, at the dealer facility, each fishing trip would be separated and sorted separately with all non-target clam species volumes sorted and reported for that trip using a standardized protocol to be developed and approved by NOAA Fisheries. If protocols are followed, this should allow for improved monitoring of the catch; however, there would be no source of verification for this information. Vessel trip and dealer reports serve as separate sources of verification for the data – which is sometimes subject to error or misreporting whether intentional or accidental. Typos in the data frequently happen – an extra zero is added, omitted, etc. In addition, dealer facilities are spatially removed from the point of landing and cages of clams may be stored at the facility for some period of time before being processed. This greatly diminishes the potential for enforcement to make an unscheduled visit to witness the catch being sorted.

Industry has already indicated they already sort in the processing facility to ensure the species meats are not mixed in their products, and because the species are processed separately. Processing operations may need to slow down to allow for sorting and reporting protocols to be followed and to allow for products from individual fishing trips to be sorted separately. Trips must be sorted separately to ensure area-based information for trips can be linked back to the vessel trip report locations for the stock assessment and to provide information about the distribution of fishing effort and landings by area. Alternative 4 is therefore expected to have negative impacts on the human communities, because it may slow processing operations at the dealer/processing facilities, although the impact depends on the extent of mixing in the product brought into the facilities and the extent to which the processor can readily adapt their operation to follow sorting protocols. This may be a practicable solution, and there may be some slight positive improvements in the catch information to support the stock assessment and sustainable management, but with no source of verification for the information it may not be as reliable as other action alternatives considered.

6.5 Alternative 5 - Require Electronic Monitoring to Assess Catch, Allow for Mix in Cages

Under alternative 5, the mixing of both clam species within the cages would be permitted with the implementation of a new onboard EM program to assess catch composition. Full retention of both clam species on board the fishing vessel once the dredge material has moved through the shaker would be required. This would allow for more accurate ITQ catch accounting for both surfclam and ocean quahog as the technology would be used to electronically quantify the catch of the two clam species on trips that either target surfclam or ocean quahog. This could also potentially

provide for high quality tracking of allocation use and provide for a separate verification of catch relative to what is reported in dealer reports, as the contents of the clam cages would be analyzed on the vessel. Enforcement could focus on ensuring the EM system is operational and that all of the retained catch went through it, as well as ensuring any other requirements are met.

Existing electronic recording technology may be easily adapted to be applied to this fishery and EM approaches could support large-scale, ongoing data collection on catch of both surfclam and ocean qualog. This could include the collection of length data to support the length-based stock assessment, while reducing the need for length sampling by port samplers. While there could be long-term cost advantages to utilizing EM technology, and it may enhance industry adaptability to the clam mixing issue as the climate changes by assisting the industry in assessing mixing levels, there would be some short-term costs to development and implementation of such technologies. In addition, the technology has not been fully developed so this is a longer-term solution that might take several years to implement. Therefore, it is not practicable as a solution in the short-term. It should be noted that technology development costs may be funded by other groups (those costs may not be imposed on the fishing industry) and likewise there may be incentives or offsets to reduce costs to deploy these types of approaches to the industry. Current costs recovered for these ITQ fisheries vary each year, tending to be around 0.2 percent, and the full 3 percent per year would be about as \$1.2 million total. While there may be costs associated with implementing EM technology borne by deploying the new technology to the industry (slight negative to negative), the long-term benefits that could be realized through implementation may be positive.

Appendix A

Co-occurrence of Atlantic surfclam and ocean quahog in the NEFSC Clam Survey and SCEMFIS Survey

NEFSC Clam Survey

Warming oceans have led to shifts in Atlantic surfclam distribution (Hoffman et al., 2018). In general, Atlantic surfclam in the southern area (S. Virginia to S. New England) have shifted to deeper water (Figure 1). This has in turn, led to more overlap in habitat between Atlantic surfclam and ocean quahog.

In the 2016 stock assessment for Atlantic surfclam (NEFSC, 2016), logistic regression models were used to detect trends in the probability of co-occurrence (surfclam and ocean quahog taken in the same tow) in NEFSC clam surveys during 1982-2011. Survey data collected after 2011 were not included because they involved different survey gear and because too few survey years were available for independent use. Only data from successful random tows were used. Poorly sampled strata with > 2 missing years were omitted (Figure 2).

Results indicated that the probability of co-occurrence increased over time for the New Jersey (NJ) and Long Island (LI) regions of the southern area. Over the period covered by this analysis (<2012), the two increasing regions, NJ and LI, accounted for approximately 80% of the total landings.

In the years following the end of this analysis, the NEFSC clam survey shifted to a different and far more efficient vessel (2012) and re-stratified (2018). Those two changes make it difficult to directly compare recent years to the previous analysis. Rather than attempt to account for the changes in selectivity and capture efficiency that result from a change in survey vessel, and the spatial biases that result from re-stratification, a separate analysis was developed for recent years.

There have not been enough survey years in the southern area using the new survey vessel to create a meaningful time series. It is, however, possible to make inference based on the magnitude of co-occurrence without reference to trends over time.

All tows from 2012 to 2018 (the last complete year of sampling) were analyzed for catch composition. Tows that caught less than 30 surfclam in five minutes were excluded as these represent densities far below what would be considered economically viable for commercial fishing (Powell, et al., 2015). A tow in which at least 5% of the total catch by number was ocean quahog was considered co-occurrence, and less than that proportion was considered a 'surfclam only' tow. Both

of these values are conservative and could be reduced, which would tend to lead to higher values of co-occurrence in the results.

The three Atlantic surfclam strata with sufficient tows meeting the 30 animals per 5 five minutes criteria were 3S, 4S and 5S (Figure 3). The proportion of tows in which co-occurrence was observed ranged between about 10% in 5S to over 80% in 4S. The most productive and heavily sampled strata, 3S, showed about 50% co-occurrence (Figure 4).

It is worth noting that the areas in which high co-occurrence was observed (3S and 4S) are also the areas where co-occurrence would be expected since these are the deeper Atlantic surfclam strata in which ocean quahog have traditionally been found. It is, however, equally important to note that only three of the six southern area Atlantic surfclam strata had sufficiently high densities of surfclam aggregations to warrant inclusion in this analysis. These two points reinforce the notion that Atlantic surfclam distribution is shifting into deeper water and that co-occurrence with ocean quahog is already common and likely to increase as ocean temperatures increase.

SCEMFIS Survey

In the fall of 2021, a team from SCEMFIS partnered with an industry fishing vessel, the F/V Pursuit, to document the extent of this habitat overlap between surfclam and ocean quahog. They took samples in several areas, working through surfclam and ocean quahog habitats, as well as areas of intermingling in between. The team documented what was caught, its species, size, age, and location. After analyzing the data, the team found significant habitat overlap and intermixing between surfclams and ocean quahogs, much more than was expected at the start of the survey.

Figure 5 shows the dark pink boxes oriented inshore are locations where more than 24 of every 25 clams was a surfclam. In most cases, these tows were exclusively surfclam. Note that most of these stations are in the 30-40 m range. The yellow boxes generally on the inshore half of the intervening region are stations where at least 1 ocean quahog was present for every 25 clams, but no more than 12 (a 50:50 split). The brown boxes generally on the offshore half of the intervening region are stations where at least 1 surfclam was present for every 25 clams, but no more than 12 (a 50:50 split). Both of the station types yielding mixed clams occupy a substantial region between 40 and 55 m with the surfclam-rich stations somewhat inshore of the ocean quahog-rich stations.

For more details on the survey and its methods, see https://scemfis.org/.

Literature Cited

Hofmann, E. E., Powell, E. N., Klinck, J. M., 480 Munroe, D. M., Mann, R., Haidvogel, D. B., Narváez, D. A., Zhang, X., & Kuykendall, K. M. (2018). An overview of factors affecting distribution

of the Atlantic surfclam (*Spisula solidissima*), a continental shelf biomass dominant, during a period of climate change. Journal of Shellfish Research, 37, 821-831.

Northeast Fisheries Science Center. (2016). In: 61st Northeast Regional Stock Assessment Workshop (61st SAW) Assessment Summary Report. US Dept Commer, Northeast Fish Sci Cent Ref Doc. 16-13; 26 p. http://www.nefsc.noaa.gov/publications/Northeast Fisheries Science Center. Report of the 61st Northeast Regional Stock Assessment Workshop (61st SAW). a. Atlantic surfclam. Technical Report NEFSC Ref. Doc. 17-05, Northeast Fisheries Science Center, 166 Water Street, Woods Hole, MA 02543-1026, 2017.

Powell, E. N., Klinck, J. M., Munroe, D. M., Hofmann, E. E., Moreno, P. & Mann, R. (2015). The value of captains' behavioral choices in the success of the surfclam (*Spisula solidissima*) fishery on the U.S. Mid-Atlantic coast: a model evaluation. Journal of Northwest Atlantic Fisheries Science, 47, 1-27.

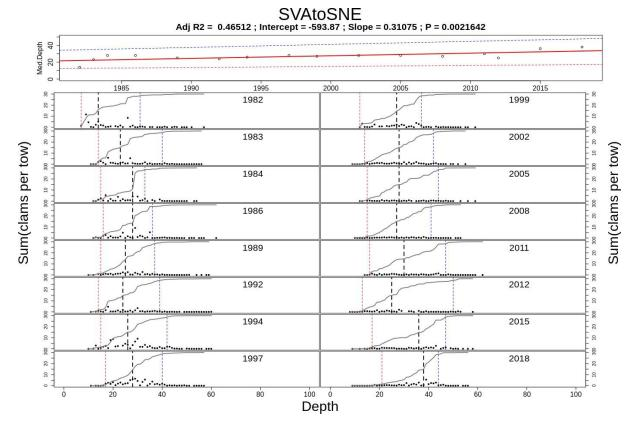


Figure 1. Total surfclam caught at depth by year in SVA to SNE. The points are clams caught aggregated by depth and the gray line is the cumulative sum of clams caught at depth. The black dashed vertical line is the depth at which half of the cumulative total clams caught in that survey were taken. If the black dashed vertical line is further to the right, it indicates that more clams were caught in deeper water in that year. The red and blue dashed vertical lines represent the 5th and 95th percentiles of the cumulative total. The top panel is a simple linear regression of median depth (the black dashed vertical lines in each annual plot) over time. A positive slope indicates that a higher proportion of the total clams in a region were caught in deeper water in recent years.

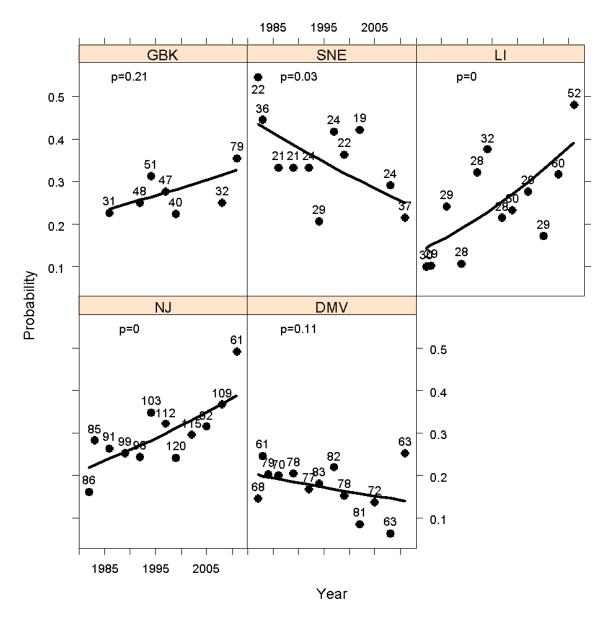


Figure 2. Trends in co-occurrence of surfclam and ocean quahog by region with p-values from a logistic regression (top of each panel) and sample sizes in each year.

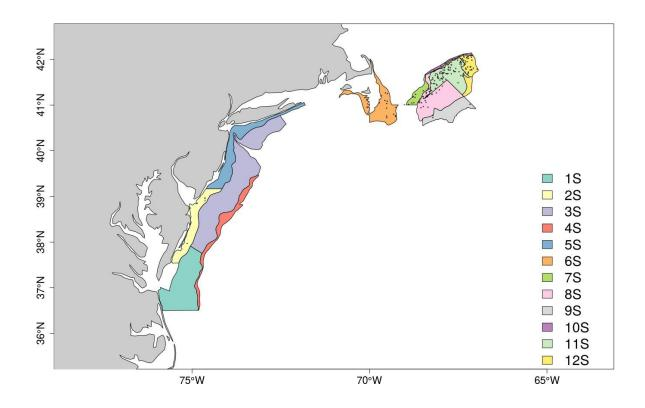


Figure 3. Atlantic surfclam strata used in the NEFSC clam survey.

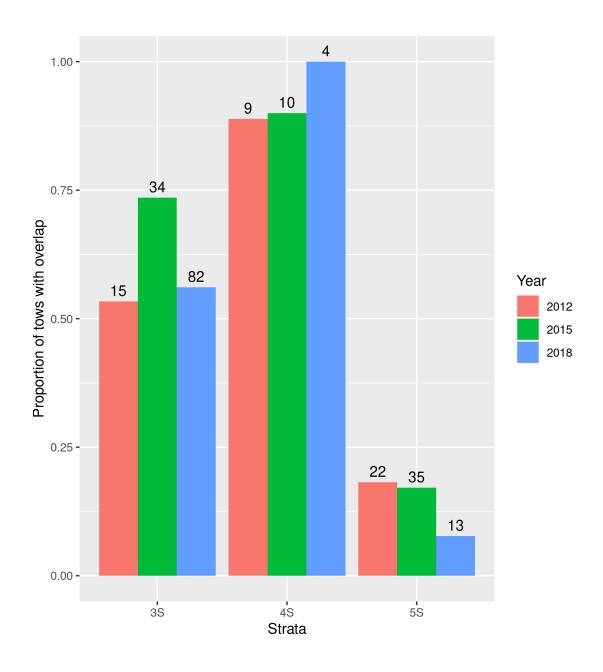


Figure 4. Proportion of all tows with 30+ total Atlantic surfclam containing at least 5% ocean quahog by number. Sample sizes are printed above each bar. Other strata in the southern area did not have sufficient tows that captured more than 30 surfclam to be included in this analysis.

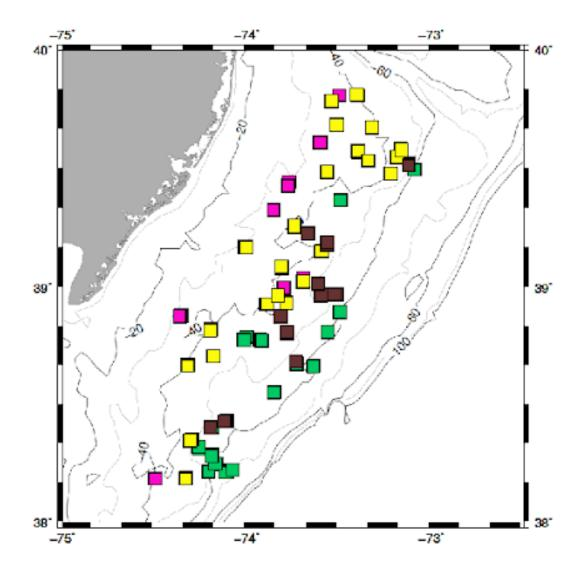


Figure 5. Locations sampled and catch characteristics. Dark pink boxes show locations where >24 of 25 clams were surfclams. Green boxes show locations where >24 of 25 clams were ocean quahogs. Yellow boxes show locations where at least 1 in 24 clams, but less than 12 in 24 were ocean quahogs. Brown boxes show locations where at least 1 in 24 clams, but less than 12 in 24 were surfclams.